Stock Code: 1598



dyaco 岱宇國際

Presenter: Melon Huang

Agenda

- Company overview
- Competitive advantages
- Operating results
- Future outlook



Company Overview Basic Information

 Date of Establishment 	1990/06/02	•	Chairman	Sam Lin
 Head Office 	Taipei, Taiwan	•	General Manager	CHEN MING-NAN
• Factory	Changhua, Taiwan Dongguan, Jiaxing, China	•	Number of employees	1,500 人
 Capital 	NTD 1,596 million		Main products	Fitness equipment

Brands and Market Position



- No. 1 home fitness brand in USA
- High-quality cardio training equipment
- Awarded "Best Buy" by American Consumer Magazine



- Cost-effective home fitness equipment
- Most stringent process standards
- was selected as the best product of the year

SPIRIT

- Cardio fitness equipment for home, business and medical
- Intermediate to high level fitness equipment products
- Get independent consumer reviews and awards



Brands and Market Position



- Medical & Rehabilitation
- Dyaco Insight cloud
- Medical rehabilitation clinics, rehabilitation hospitals, community-based elderly care facilities.....



- The highest hall of combat sports in the world
- Meet the needs of home and commercial retraining
- Products include boxing combat, weight training and accessories

Cikada

- Committed to creating high-quality and highperformance electricassist bicycles
- Offering a variety of products to meet the diverse needs of different user groups



Global Distribution Channels

Dyaco's brands cooperates with numerous distributors (which include the largest fitness distributors of North America, Europe, China and etc.)































FITNESSOUTLET































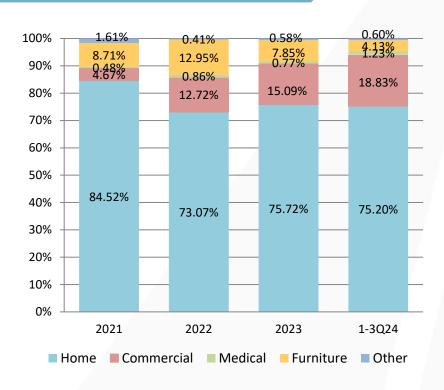


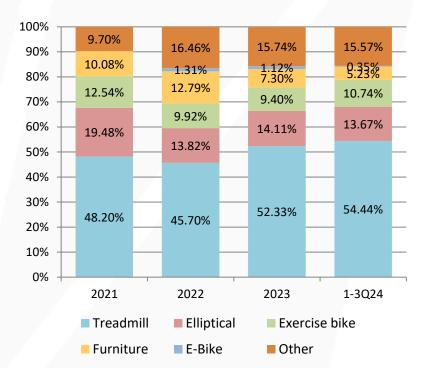


Operating Results 2021-2024/3Q Income Statement

in Thousands of NTD	2024/1-3Q	2023/1-3Q	YoY(%)	2023	2022	2021
Operating income	4,849,691	5,410,761	-10.37%	7,786,471	7,122,411	11,742,081
COGS	3,210,159	3,578,815	-10.30%	5,119,386	5,037,256	7,684,679
Gross profit	1,639,532	1,831,946	-10.50%	2,667,085	2,085,155	4,057,402
Gross margin	33.81%	33.86%		34.25%	29.28%	34.55%
Operating expenses	667,961	763,604	-12.53%	2,765,508	2,441,738	3,268,732
Operating profit	-200,864	-322,923		-99,605	(384,230)	785,830
Operating profit Margin	-4.14%	-5.97%		-1.28%	(5.39%)	6.69%
Income after income taxes	-225,201	-135,927		-110,372	(94,683)	444,190
EPS	-1.30	-0.92		-0.88	(0.61)	3.48
Capital(Million)	16.71	15.96		15.96	13.41	13.40

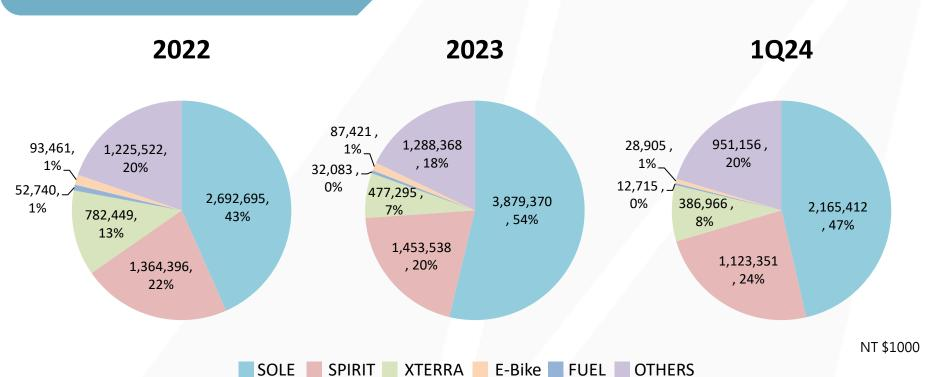
Operating Results Product Mix





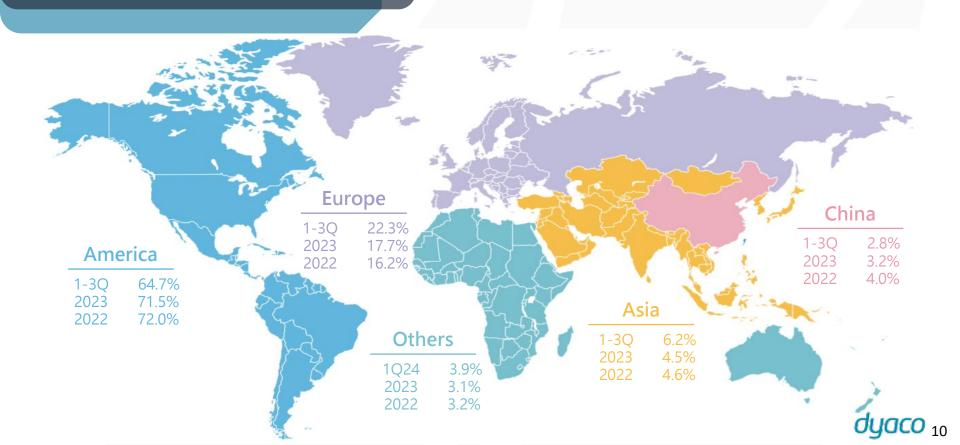


Operating Results Brand marketing mix





Revenue by Region



Operating results Dividend Policy

	2023	2022	2021	2020
EPS	-0.88	-0.61	3.48	11.69
Cash Dividend	-	0.5	2.5	7.46
Stock Dividend	0.5	-	-	-
Dividend Payout Ratio	-	-	72%	64%

Dyaco sports and fitness industry layout

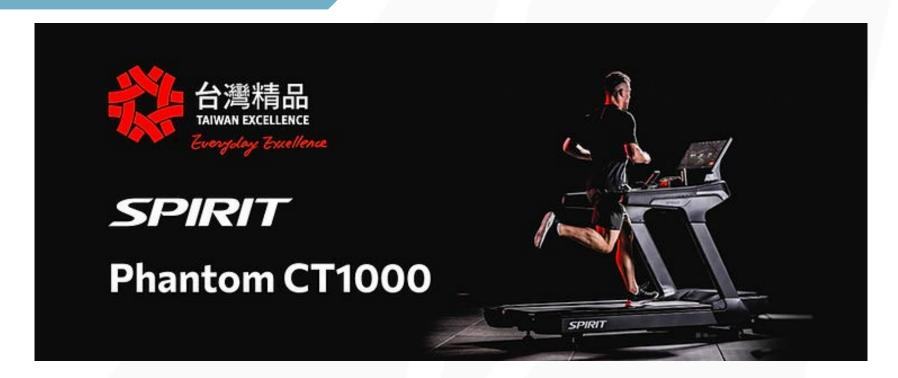








Commercial Fitness



Commercial Fitness







CIKADA - New E-bike Brand





Cikada APP



BaFang Electronic Motors



LG Battery Technology



dyaco岱宇國際

Thank You!